ND1070

Key Features

109 dB SPL 1W / 1m average sensitivity
1 inch exit throat
44 mm (1 3/4 inch) voice coil diameter
100 Watt continuous program power handling
Pure titanium dome
Patented phase plug design
Neodymium magnetic structure
Excellent thermal exchange



General Description

The ND1070 has been designed for use in high quality two-way audio systems. With a 1-inch throat exit, the ND1070 has been developed to match the XT1086 constant directivity horn.

Equipped with unique Phase Plug architecture (Patent n. WO 2004/040942), the ND1070 has been designed to give high level manufacturing consistency and a smooth coherent wavefront at the horn entrance across the whole working frequency range. With its short openings and high flare rate value, the phase plug assures low distortion and demonstrates remarkable improvements in mid-high frequency reproduction.

The ND1070 diaphragm assembly is composed of a titanium dome sandwiched to a proprietary treated polyester suspension. This design maintains low resonance and lowers the minimum crossover point value to $1.6\ \text{kHz}.$

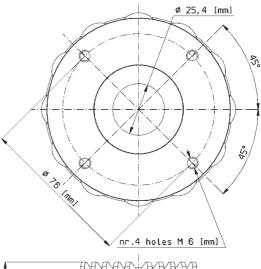
An edge-wound aluminum voice coil wound on proprietary treated Nomex completes the diaphragm assembly. Nomex shows a 30% higher value of tensile elongation at a working operative temperature (200°C) when compared to Kapton. This feature enables proper energy transfer control from the voice coil to the dome in real working conditions. Moreover, this proprietary former material is also suitable for use in high moisture content environments.

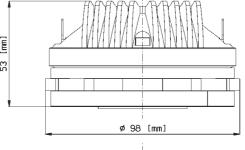
The big innovation in the ND1070 is its magnetic architecture. By careful use of elementary pieces of neodymium magnets, Eighteen Sound engineers have developed a powerful neodymium magnet assembly capable of reaching 18KGauss in the gap within a compact and lightweight structure. A copper ring on the pole piece reduces inductance above 10 kHz, improving phase and impedance linearization.

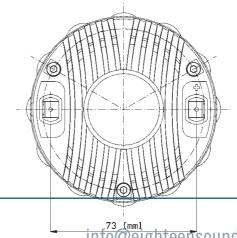
The custom designed 0-ring creates a tight seal between the plate and the cover assuring air chamber loading. Excellent heat dissipation and thermal exchange are guaranteed by the direct contact between the magnetic structure and the aluminum cover which leads to a lower power compression value.

Due to the increase in use of high power audio systems at outdoor events or in marine environments, the ability to perform properly under inclement weather conditions is a key feature in Eighteen Sound philosophy. Hence, in addition, a special treatment has been applied to the magnet and the top and back plates of the magnetic structure making the driver more resistant to the corrosive effects of salts and oxidization. This treatment is more effective than any other treatment used by other manufacturers.









info@eighteensound.com www.eighteensound.com



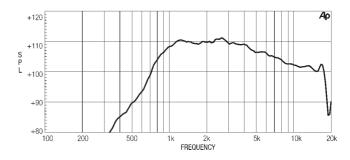
GENERAL SPECIFICATIONS

THROAT DIAMETER	25,4 mm (1 in)
RATED IMPEDANCE	8 ohm
DC RESISTANCE	5,3 Ohm
MINIMUM IMPEDANCE	7 Ohm at 4000Hz
LE (AT 1KHZ)	67 μH
POWER	
HANDLING	
CONTINUOUS PINK NOISE (1)	50W above 1,6 kHz
CONTINUOUS PROGRAM (2)	100W above 1,6 kHz
SENSITIVITY(1W@1M) (3)	109 dB
FREQUENCY RANGE	1600Hz ÷ 20kHz
RECOMM. XOVER FREQUENCY	1600Hz (12dB/oct slope)
DIAPHRAGM MATERIAL	Pure Titanium dome
VOICE COIL DIAMETER	44,4mm (1 3/4 in)
VOICE COIL WINDING MATERIAL	Edge-wound aluminum
MAGNET MATERIAL	Neodymium
FLUX DENSITY	1,8 T
BL FACTOR	8,2 N/A
POLARITY	Positive voltage on "+" terminal gives
	positive pressure in the throat

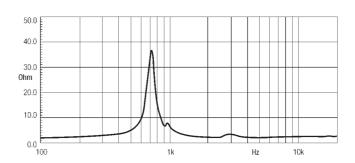
MOUNTING INFORMATIONS

Overall diameter	98 mm (3,9 in)
Mounting holes diameter	4 M6 holes 90° at Ø 76 mm (3 in)
Bolt circle diameter	76 mm (3 in)
Total depth	53 mm (2,1 in)
Net weight	1,1 Kg (2,4 lb)
Shipping weight	1,2 Kg (2,6 lb)
CardBoard Packaging	97x97x58 mm (3,8x3,8x2,3 in)
dimensions	

ND1070 MEASURED WITH 1W INPUT ON RATED IMPEDANCE AT 1M DISTANCE ON XT1086HORN MOUTH AXIS



FREE AIR IMPEDANCE MAGNITUDE CURVE



NOTES

- (1) Continuous pink noise power rating is tested with a pink noise input having a 6 dB crestfactor for two hours duration within the specified range. Power calculated on rated impedance
- (2) Program Power is defined as 3 dB greater than continuous pink noise but with 50% dutvcvcle.
- (3) Sensitivity is measured at 1W input on rated impedance at 1m on axis from the mouth of XT1086 averaged between 1kHz and 4 kHz.